Penmanship Practice:







Table of Contents

Penmanship Practice: Cursive

Cursive A Cursive B Cursive C Cursive D Cursive E Cursive F G is for Giraffe Cursive H Cursive I Cursive J Cursive K Cursive L Cursive M Cursive N Cursive O Cursive P Cursive Q Cursive R Cursive S Cursive T Cursive U Cursive V Cursive W Cursive X Cursive Y Cursive Z Facts & Opinions * What If Story Starter: Dorothy and The Mad Hatter What If Story Starter: Blackbeard and Captain Hook Make It Happen! Learn About Your State


> Certificate of Completion Answer Sheets

* Has an Answer Sheet

Want more workbooks? Join Education.com Plus to save time and money. http://www.education.com/education-plus/

Copyright © 2012 Education.com. All Rights Reserved





Trace the cursive letters, then write your own.

ار آر ار







Trace the cursive letters, then write your own.





Cursive C



Trace the cursive letters, then write your own.



1




Cursive D



Trace the cursive letters, then write your own.




Cursive E



Trace the cursive letters, then write your own.






Cursive F



Trace the cursive letters, then write your own.







G is for Giraffe Trace the cursive letters, then write your own.

Trace the sentence written in script, then write your own.




Cursive H

Trace the cursive letters, then write your own.










Cursive I



Trace the cursive letters, then write your own.






Cursive J

Trace the cursive letters, then write your own.







Cursive K

Trace the cursive letters, then write your own.





Cursive L

Trace the cursive letters, then write your own.







Cursive M



Trace the cursive letters, then write your own.

Ì



Cursive N

Trace the cursive letters, then write your own.



1







Trace the cursive letters, then write your own.

1. 1. 1.



Cursive P Trace the cursive letters, then write your own. Trace the sentence written in script.






Cursive Q

Trace the cursive letters, then write your own.

1.0 1.00 1.00 Trace the sentence written in script.







Trace the cursive letters, then write your own.

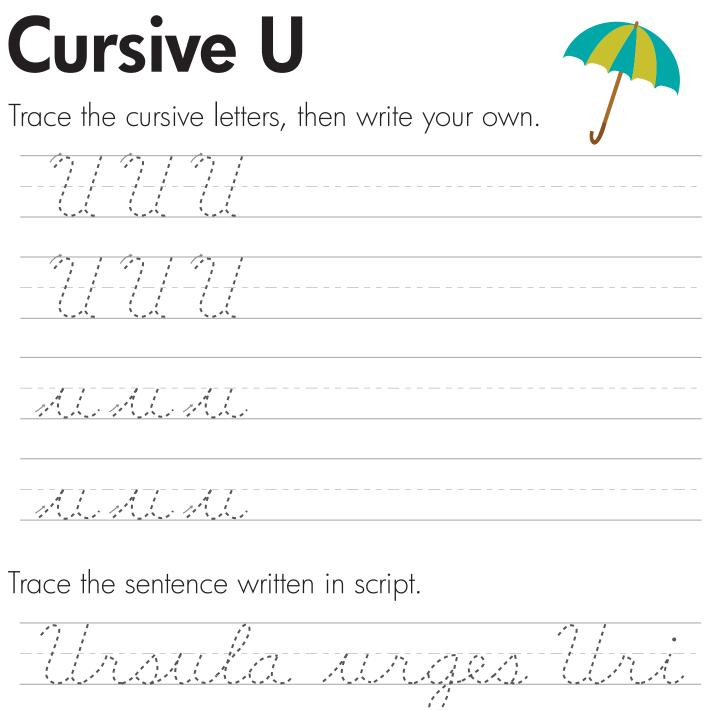



Cursive S Trace the cursive letters, then write your own. \sim 1 Trace the sentence written in script.



Cursive T Trace the cursive letters, then write your own. 1/.* 1/1 1/1 Trace the sentence written in script.

Created by : education.com www.education.com/worksheets









Cursive V Trace the cursive letters, then write your own.



Cursive W Trace the cursive letters, then write your own. Trace the sentence written in script.



ما با المراجع المراجع

Created by: education.com www.education.com/worksheets





Trace the cursive letters, then write your own.

2



Cursive Y

Trace the cursive letters, then write your own.

Trace the sentence written in script.




Cursive Z

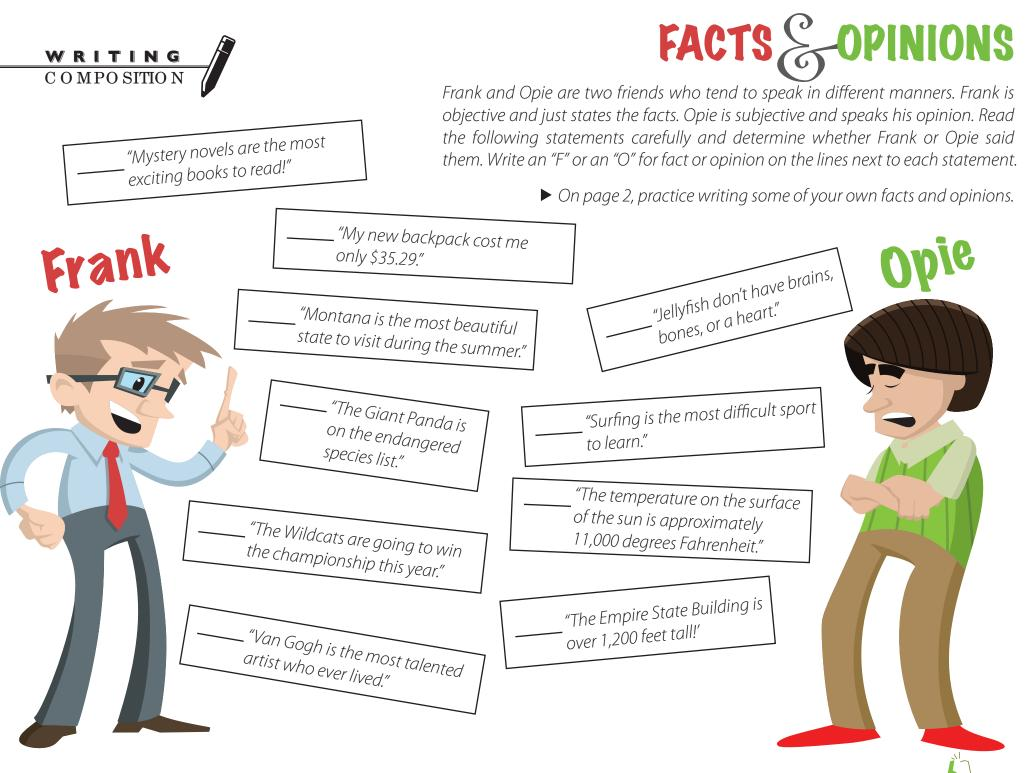
Trace the cursive letters, then write your own.













COMPOSITION	Hot weather	Look at the subject in each speech bubble and write a fact or opinion depending
	Space Exploration	on who is saying it.
Frank	Monkey Bars	Opie
	The Eiffel Tower	
	Fishing	
	Spiders	
	Rock 'n' Roll Music	
	Chocolate	



What would happen if Dorothy from <i>The Wizard of Oz</i> went to a tea party with the Mad Hatter from <i>Alice in Wonderland</i> ?			



What would happen if the notorious Captain Blackbeard met the cruel Captain Hook?			

Make It Happen!

Persuasive writingries to convince the reader to agree with an opinion or point of view.

There are three main elements to a persuasive paragraph:

- 1. topic sentence a sentence that states the opinion
- 2. supporting details details or facts that support the opinion
- 3. conclusion- a sentence that restates the opinion

Choose an opinion to support or oppose and write your own persuasive paragrap.h



PAGE 1

Use some persuasive vocabulary from the word box to answer the questions on the topic you chose.

incredible	amazing	certainly	only
definitely	exceptional	must	important

Write your opinion on the topic.

List some details or facts that support your opinion. Make sure to include details or facts that will really help convince the reader to agree with you!

Restate your opinion, but state it in a different way.

On another sheet of paper, use the information from above and organize it into your own persuasive paragraph.

PAGE 2



Learn About Your State

Learn about your state by researching answers to the questions below.

1. What state do you live in? Can you locate it on the map below?



STATE:

2. What is the official bird of your state?

3. What is the official fish of your state?

4. What is the weather like in your state? Is it hot, cold, rainy, humid, dry?

5. What are some popluar landmarks or monuments located in your state? Which ones have you visited?

6. Does your state have any state parks or reserves? List the ones that are close to your house.

7. What does your state's flag look like? Draw your flag below.



9. Who is the current governor of your state?

10. How many representatives does your state have in the House of Representatives in Washington, D.C.?

11. When was your state accepted into the Union?

12. What is the population of your state?

13. Are there any manufactured or agricultural items your state is known for? List them below.



Answer Sheets

Penmanship Practice: Cursive

Facts & Opinions

Want more workbooks? Join Education.com Plus to save time and money. http://www.education.com/education-plus/

Copyright © 2012 Education.com. All Rights Reserved

Answer Sheet

